
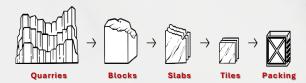
Natural Stone Catalogue Bodova LTD. 2024 - 2025





THE **MATERIALS**

The process of transforming stone from quarries into cut-to-size slabs involves several steps that require precision and expertise. Quarrying is the first step, where the stone is extracted from the earth using specialized equipment. The blocks of stone are then cut into large, uniform slabs using large saws. Depending on the type of stone, treatment may be applied to improve its strength and durability. Next, the slabs undergo surface finishing through a series of machines to achieve the desired finish. Quality control is conducted to ensure that the slabs meet the required standards for size, thickness, and appearance. Once the slabs are finished, they are cut into the desired sizes and shapes using specialized machinery. Finally, the cut-to-size pieces are finished with a final surface treatment before being packaged and shipped to their final destination. Each step of the process requires specialized knowledge and equipment, resulting in a high-






THE QUARRIES

UNEARTHING TIMELESS BEAUTY WITH EVERY CUT

Egyptian marble quarries are among the most highly regarded in the world, known for producing some of the finest quality marble available. From the prized Galala and Sinai pearl to the striking Rosso Lepanto and Sunny Gold, Egyptian marble comes in a range of colors and patterns that make it highly sought after for a variety of applications. The country's quarries are equipped with advanced technology and machinery to ensure that only the highest quality materials are extracted and processed. Egyptian marble is prized for its durability, resistance to weathering, and unique character, with each piece displaying its distinct patterns and color variations. The marble quarries of Egypt have been a source of pride for the country for thousands of years, and continue to be a major contributor to the global stone industry today.





































































EDGES

Straight

Edges Code: ED0.

Height: 11/4", 3/4"



1/4 Bevel

Code: ED03

Height: 11/4", 3/4



Half Bullnose

Edges Code: ED05

Height: 11/4", 3/4"



Full Bullnose

Code: ED07

Height: 11/4", 3/4



1/4 Round

Code: ED02

Height: 11/4", 3/4"



1/4 Round T&B

CODE: ED04

Height: 11/4", 3/4"



1/2 Beve1

Code: ED06

Height: 11/4", 3/4



DemiBullnose

CODE: ED08

Height: 11/4", 3/4"



EDGES



1/4 BevelT&B

Edges Code: ED9

Height: 11/4", 3/4"



Ogee

Code: ED11

Height: 11/4", 3/4



Waterfall

Edges Code: ED13


Height: 11/4", 3/4"



Stair Thread

Code: ED15

Height: 11/4", 3/4



1" Bevel

Code: ED10

Height: 11/4", 3/4"



Dupont

CODE: ED12

Height: 11/4", 3/4"



Cove

Code: ED14

Height: 11/4", 3/4"



Cove Ogee


CODE: ED16

Height: 11/4", 3/4"

Double Edge

Some of the edge's styles can be added to another for thickness appearance. The edges that can be added as a supplement to another style are: ED01 - ED07 - ED08 - ED10

And the straight supplement appearance; as shown in the photos below



PACKAGING





TECHNICAL DATA SHEET

Applications ,Surface Finishes ,Physical and Mechanical Properties and Recommended Treatment of The Egyptian Marble

										Egy	ptian N	Marble								
Marble	Clad	dina	Applic	ation Flo	ors			Sur	face Fini	shing			Physi	cal and I	Mechanica	al Proper	ties		Trea	tment
Туре	External		External		Heavy Traffic	Light Traffic	Honed	Brushed	Brush hammered	Acid wash	Polished	Minum um Thick.	Compressive Mpa	Tensile strength (MPa)	Abrasion resistance (Ha)	Density (gm/cm3)	Modulus of rupture (PSI)	Water absorption %	Need salt treatment	Chemical treatment
Alabaster	×	٧	×	٧	×	٧	٧	×	×	×	٧	20m	104	18	N/A	2.73	21	0.12	×	surface
Mareolla	٧	٧	٧	٧	×	٧	٧	٧	٧	٧	٧	10m	133	16	26.4	2.618	20	0.29	٧	eaned su "Top" Stairs
Breccla sinai	٧	٧	٧	٧	x	٧	٧	٧	٧	٧	٧	10m	202	16	33.9	2.662	20	0.26	٧	
Filetto Hassana	٧	٧	٧	٧	x	٧	٧	×	٧	٧	٧	10m	167	12	31.6	2.675	17	0.17	٧	Cladding On a perfectly dried & Cle Vater repellent Siloxanes ternal paving . Floors &
Galala	٧	٧	٧	٧	×	٧	٧	٧	٧	٧	٧	10m	176	12.5	31.6	2.675	18	0.17	٧	Clad rectly ellent
Golden	٧	٧	٧	٧	×	٧	٧	٧	×	٧	٧	10m	103	12	40.1	2.561	17	1.42	٧	Clado ter On a perfectly -Water repellent 5
Golden sinai	٧	٧	٧	٧	х	٧	٧	٧	٧	٧	٧	10m	202	16	33.9	2.662	20	0.26	٧	-Wa
Hashma	٧	٧	٧	٧	×	٧	×	×	×	٧	×	30m	102	11	21.3	2.156	12	7.39	×	-Polyester On a progress
Khatmeya	٧	٧	٧	٧	x	٧	٧	٧	٧	٧	٧	10m	156	14	26.5	2.567	16	1.31	٧	
Samaha	٧	٧	٧	٧	×	٧	٧	٧	٧	٧	٧	10m	213	20	38.1	2.627	26	0.12	٧	1
Slivia	٧	٧	٧	٧	×	٧	٧	٧	٧	٧	٧	20m	104	10	26.7	2.478	14	1.62	٧	
Sinai Pearl	٧	٧	٧	٧	x	٧	٧	٧	٧	٧	٧	10m	156	14	26.5	2.567	16	1.31	٧	
Sunny	٧	٧	٧	٧	×	٧	٧	٧	٧	٧	٧	10m	133	16	26.4	2.618	20	0.29	٧	
Millibrown	٧	٧	٧	٧	×	٧	٧	٧	٧	٧	٧	10 m	190	22	38.9	2.61	28	1.32	٧	

Applications ,Surface Finishes ,Physical and Mechanical Properties and Recommended Treatment of The Egyptian Granite

								Egy	ptian G	iranite								
			Applic	ation			Surface Finishing				Physical and Machanical Properties							
Granite Type	Clad	lding	Floors				Surface Finishing				Physical and Mechanical Properties							
	External	Internal	External	Internal	Heavy Traffic	Light Traffic	Honed	Brushed	Flammed	Polished	Minumum Thick.	Compressive Mpa	Tensile strength (MPa)	Abrasion resistance (Ha)	Density (gm/cm3)	Modulus of rupture (MPa)	Water absorption %	
Bianco Halayieb	٧	٧	٧	٧	٧	٧	٧	٧	٧	٧	10m	180	13.7	48.6	2.659	17.2	0.28	
White Safaga	٧	٧	٧	٧	٧	٧	٧	٧	٧	٧	10m	147	14.9	38.1	2.627	17.9	0.12	
Ghiandone Aswan	٧	٧	٧	٧	٧	٧	٧	٧	٧	٧	10m	148	12.8	45.5	2.634	16	0.09	
Ghazal light	٧	٧	٧	٧	٧	٧	٧	٧	٧	٧	10m	165	12.8	40.1	2.645	16	0.07	
Ghazal dark	٧	٧	٧	٧	٧	٧	٧	٧	٧	٧	10m	171	13.7	40.6	2.647	16.5	0.08	
Verdi	٧	٧	٧	٧	٧	٧	٧	٧	٧	٧	10m	174	11.6	18.42	2.64	13.9	0.17	
Red Royal	V	٧	٧	٧	٧	٧	٧	٧	٧	٧	10m	140	10.9	43.8	1	13.7	0.13	
Red Fersan	٧	٧	٧	٧	٧	٧	٧	٧	٧	٧	10m	150	12.8	43.5	2.634	16	0.08	
Grey Stone	٧	٧	٧	٧	٧	٧	٧	٧	٧	٧	10m	147	14.9	38.1	2.627	17.9	0.12	
Red Aswan	٧	٧	٧	٧	٧	٧	٧	٧	٧	٧	10m	217.7	28.7	16.23	2.628	34.6	0.8	
Red Aswan (M)	٧	٧	٧	٧	٧	٧	٧	٧	٧	٧	10m	183	13.5	51.7	2.673	16.5	0.06	
Rosa Al Nasr	٧	٧	٧	٧	٧	٧	٧	٧	٧	٧	10m	157	12.5	40.6	2.639	15.2	0.15	
Sharm	٧	٧	٧	٧	٧	٧	٧	٧	٧	٧	10m	170	16.5	47.7	2.637	17.9	0.05	
Karnak grey	٧	٧	٧	٧	٧	٧	٧	٧	٧	٧	10 m	147	16.5	38.1	2.627	17.9	0.12	
Nero Aswan	٧	٧	٧	٧	٧	٧	٧	٧	٧	٧	10m	204	32.4	51.9	2.854	34.9	0.03	
Red Nefertari	٧	٧	٧	٧	٧	٧	٧	٧	٧	٧	10m	150	13.3	43.5	2.634	16	0.08	
Rosa Hodi Dark	٧	٧	٧	٧	٧	٧	٧	٧	٧	٧	10m	150	13.5	39.6	2.638	16.5	0.09	
Rosa Hodi Light	٧	٧	٧	٧	٧	٧	٧	٧	٧	٧	10m	156	12.6	39.1	2.635	15.2	0.19	
Rosa Kali	٧	٧	٧	٧	٧	٧	٧	٧	٧	٧	10m	163	13.3	45.2	2.616	16	0.09	
Rosa Sinai	٧	٧	٧	٧	٧	٧	٧	٧	٧	٧	10m	157	12.7	40.6	2.639	15.2	0.15	
Royal Red	٧	٧	٧	٧	٧	٧	٧	٧	٧	٧	10m	140	11.3	43.8	2.621	13.7	0.13	
Quseir Brown	٧	٧	٧	٧	٧	٧	٧	٧	٧	٧	10m	162	13.6	43.1	2.674	16.5	0.04	
Breccia Fawakhir	٧	٧	V	٧	V	V	٧	٧	٧	٧	10m	197	14.3	53.1	2.808	17.2	0.02	

Some physico-mechanical parameters of Egyptian limestones

Stone Name	Compressive Strength (PSI)	Tensile Strength (PSI)	Abrasion Resistance (Ha)	Density (Kg/m ³)	Water Absorption%	Modulus of Rupture (PSI)
Golden Cream	10300	1200	40.1	2.561	1.42%	1700
Sunny Dark	13300	1600	26.4	2.618	0.29%	2000
Sunny Light	13300	1600	26.4	2.618	0.29%	2000
Perlato	20200	1600	33.9	2.662	0.26%	2000
Sinai Pearl (Triesta) Light	15600	1400	26.5	2.567	1.31%	1600
Sinai Pearl Dark	19800	1900	38.8	2.628	0.89%	1900
Khatmeya	15600	1400	26.5	2.567	1.31%	1600
Rosa Cream	20200	1600	33.9	2.662	0.26%	2000
Galala	17600	1250	31.6	2.675	0.17%	1800
Galala Classic	18300	1300	34.8	2.627	0.12%	1800
Galala Extra	16900	1400	29.8	2.581	0.12%	1800
Silvia	10400	1000	26.7	2.478	1.62%	1400
Golden Sinai	20200	1600	33.9	2.662	0.26%	2000
Imperial Brown	19800	2200	35.2	2.156	0.06%	2200
Imperial Grey	20200	2300	33.9	2.662	0.05%	2000
Imperial Beige	22580	2880	45.5	2.156	0.01%	2000
Imperial Bronze	21300	2000	38.1	2.627	0.08%	2600
Aquanile	15650	2900	29.8	2.581	0.12%	2000

Some physico-mechanical parameters of Egyptian granites

Rock Name	Compressive Strength (PSI)	Tensile Strength (PSI)	Abrasion Resistance (Ha)	Density (Kg/m ³)	Water Absorption%	Modulus of Rupture (PSI)
Gandonna	21500	2400	45.5	2.634	0.09%	2300
Verdi Ghazal Light	23900	2000	40.1	2.645	0.07%	2300
Verdi Ghazal Dark	24800	2200	40.6	2.649	0.08%	2400
Red Hurghada	22300	2200	43.8	2.621	0.13%	2000
Grey Stone (Sherka)	21300	2000	38.1	2.627	0.12%	2600
Karnak Grey	21300	2000	38.1	2.627	0.12%	2600
Nero Aswan	29600	4700	51.9	2.854	0.03%	4500
Red Aswan Light	26500	2200	51.7	2.673	0.06%	2400
Red Aswan Dark	21500	22	43.5	2.634	0.08%	2300
Houdy Dark	21700	2100	39.6	2.638	0.09%	2400
Houdy Light	22600	1900	39.1	2.635	0.19%	2200
Imperial Rose	23700	2200	45.2	2.616	0.09%	2300
Imperial Red	20300	1900	43.8	2.621	0.13%	2000
Sahara Brown	23500	2300	43.1	2.674	0.04%	2400
Bianca Halayeb	26100	2300	48.6	2.659	0.28%	2500
Red Royal	20300	1900	43.8	2.621	0.13%	2000

Natural Stone Catalogue 2024 - 2025



sales@bodovaltd.com/ https://www.bodovaltd.com/





ISO 9001:2015

CERTIFIED

QUALITY MANAGEMENT SYSTEM

970424A



ISO 14001:2015
CERTIFIED
NVIRONMENTAL MANAGEMENT SYSTEM
970424B



9704240